# Intermediate Release Notes

# Omni Switch 6250/ 6450

# Release 6.6.4.285.R01

The following is a list of issues that have been identified and corrected in AOS software release. This document is intended to be used as a pre-upgrade guide and does not replace the Release Notes which are created for every GA release of software.

**Important Notice:** For a copy of software release not posted on the Web or if you have any question or concern please contact Alcatel's Technical Support Department.

Problems Fixed Between Builds 178 and 192	2
Problems Fixed Between Builds 193 and 208	
Problems Fixed Between Builds 209 and 221	3
Problems Fixed Between Builds 222 and 244	3
Problems Fixed Between Builds 245 and 268	5
Problems Fixed Between Builds 269 and 285	8
Under Verification:	9
Known Issues:	18
New Software Features:	19



Problems	Fixed Between Builds 178 and 192
PR Summary: Explanation:	<b>182150</b> Build:6.6.4.181.R01Inconsistent QoS Manager when programming egress policy rulesError will not be thrown when the the order of configuring the egress policyrules are changed.
PR Summary: Explanation:	182388Build:6.6.4.188.R01Unable to save ipmvlan-config on portMIP Overflow is handled properly for e-service ipmvlan commands
Problems	Fixed Between Builds 193 and 208
PR Summary: Explanation:	183151Build:6.6.4.194.R01simple ping from the WLAN controller console to the OS6250/6450 is only20% successful however fromChecksum is calculated properly for an ICMP packet received from differentvendors.
PR Summary: Explanation:	183629Build:6.6.4.196.R01unable to create QOS Rule with Register profileQoS Port nested command with register keyword is handled properly
PR Summary: Explanation:	182715Build:6.6.4.200.R01OS6450 will enable authentication even when we use wrong password/correct username is entered at cli Authentication will be successfull only when the correct password is entered.
PR Summary: Explanation:	182659Build:6.6.4.201.R01Tacacs+ security issue with OmniSwitch.Tacacs Authorisation replies will be processed in order with the help of uniquerefereence for each trancation which will avoid security issue due to stalereplies .
PR Summary: Explanation:	184123Build:6.6.4.203.R01Fan not running all the time on secondary & other units with RunFanAtFullSpeed flag.On Boot up of the stack "RunFanAtFullSpeed" value from AlcatelDebug.cfg will be sent to all units of stack which are operational.



Problems	Fixed Between Builds 209 and 221
PR Summary: Explanation:	183277Build:6.6.4.210.R01Issue with Command::ethernet-service nni 1/10 tpid 0x88a8.Fix done to change the tpid on nni port based on the configuration made for the tpid either 8100 or 88a8.
PR Summary: Explanation:	<b>186960</b> Build:6.6.4.213.R01OS6450 is the client sending DHCP decline to the server.do not send dhcp decline if stored ip address and received ip address aresame if multiple ack's are received.
PR Summary: Explanation:	<b>186300</b> Build:6.6.4.213.R01show fan output not giving the exact status of the fan.Fix done to show proper running FAN status for OS6450
PR Summary: Explanation:	<b>187706</b> Build:6.6.4.216.R01Group Mobility not working correctly.To check if the VLAN has been configured properly or not before creatingVLAN
PR Summary: Explanation:	187156Build:6.6.4.216.R01Malformed BPDU (wrong length) for default VLAN in XNI modules- BPDU dropped in firewallAdded a control variable to set the BPDU length on 10Gig ports ,to force the length field of the BPDU to be equal the standard length 39.
PR Summary: Explanation:	188429Build:6.6.4.219.R01LLDP management address issue with OS6450 switch and unable to change the Management address. To correctly update the LLDP local management address on LoopBack0 interface deletion .

# **Problems Fixed Between Builds 222 and 244**

PR	188451	Build:	6.6.4.222.R01
Summary:	Switch got crash	again with M	ozilla Firefox(25.0.1) when we FTP the switch.
Explanation:	Provided defens	ive mechanisr	n to avoid crash

PR	183025	Build:	6.6.4.222.R01
Summary:	Unknown policy	issue with 80	2.1x Authentication
Explanation:	Changes done t	o resend the o	lient MAC, if stuck in unknown policy during
	auth process due to bulk authentication and IPC congestion.		



PR	<b>189170</b> Build: 6.6.4.223.R01				
Summary:	Gbic "type" information missing in the Inventory in OV for 6450 & 6850E				
Explanation:	Changes are done to display GBIC type information in OV.				
PR	<b>190330</b> Build: 6.6.4.225.R01				
Summary:	Port goes to shut down after learned the first Mac-address				
Explanation:	Add a MAC as filter on an LPS port , if it is blocked by 802.1x (provided port is a 802.1x+LPS port).				
PR	<b>190741</b> Build: 6.6.4.225.R01				
Summary:	+++ slc_lpsDisablePort[1162] LPS IN INCONSISTANT STATE STOP TESTING				
Explanation:	Before sending LPS configs to NI, validate if the NI is in UP state. Send configs only to UNIs.				
PR	<b>190680</b> Build: 6.6.4.225.R01				
Summary:	Specific "system contact" command raises boot.cfg.1.err on next reboot				
Explanation:	Changes have been made to store string in boot.cfg in double quotes irrespective of special symbols (',' '?' '!', which will consider as delimiter)				
PR	<b>190576</b> Build: 6.6.4.225.R01				
Summary:	ip helper dhcp-snooping option-82 command not saved in boot.cfg				
Explanation:	error will be thrown if dhcp-snooping related configurations are done before enabling snooping				
PR	<b>190532</b> Build: 6.6.4.226.R01				
Summary:	OS 6450 DHL issue with the 802.1q vlan				
Explanation:	Code changes done so that adding a new tagged VLAN to a DHL port does not affect the traffic on the default VLAN.				
PR	<b>191088</b> Build: 6.6.4.227.R01				
Summary:	6.6.4.R01 Qos Error (13) messages				
Explanation:	The error messages during INIT are handled properly, and wont display.				
PR	<b>190930</b> Build: 6.6.4.227.R01				
Summary:	Ports were not going to permanent shutdown after the maximum number of violation.				
Explanation:	Port moves to permanent shutdown state after maximum number				
	of recoveries configured.				
PR	<b>191947</b> Build: 6.6.4.233.R01				
PR Summary:	<b>191947</b> Build: 6.6.4.233.R01 OS6450 crashed with tCsCSMtask2, tCS_PRB and Vrrp tasks suspended.				



PR	<b>189885</b> Build: 6.6.4.236.R01
Summary:	PVST+: Two root ports if linkagg are on different NIs
Explanation:	STP will converge with PVST+ when linkaggs are configured across NI's.
PR	<b>191915</b> Build: 6.6.4.236.R01
Summary:	IPMVLAN nic error down(605) bcd_ipms_routing_down(0, 250)
Explanation:	Multicast status for per vlan is enabled in HW during NI init.
PR	<b>193137</b> Build: 6.6.4.238.R01
Summary:	Clarification in Allowing only ping and traceroute access to particular user
Explanation:	Ping and Traceroute support for read only users
PR	<b>192803</b> Build: 6.6.4.238.R01
Summary:	OS6450/OS6900 mac address is not learning for VLAN 1(tagged) (reference PR#191087)
Explanation:	stop deleting vlan 1 from linkagg port if vlan 1 is a tag vlan on that port.
PR	<b>182755</b> Build: 6.6.4.238.R01
Summary:	OV traps seen Vs switch logs events discrepancies.
Explanation:	Rectifying discrepancy of timestamp between OV and the switch.
PR	<b>192738</b> Build: 6.6.4.241.R01
Summary:	Switch crashed with the suspension of the task "RADIUS Cli" and throws the
Explanation:	error " excep handler: ex Do not process if message size is greater than the infrastructure capability
	Do not process in message size is greater than the inmastructure capability
PR	<b>193332</b> Build: 6.6.4.242.R01
Summary:	OS6450 issue with multicast streaming
Explanation:	Lag in Ip multicast convergence, when one client sends leave group(If only two flows is present in it) in IPMVLAN is rectified.

# **Problems Fixed Between Builds 245 and 268**

PR	190933	Build:	6.6.4.245.R01
Summary:	"Server not read	chable" messa	age filled in the SWLOGS
Explanation:	Server not reacl	hable messag	es will not be printed in SWLOG when server is
	responding for a	accounting pa	ckets.



PR Summary:	<b>194446</b> Build: 6.6.4.247.R01 Appearing Error Message while changing the admin password in webview mode.
Explanation:	Submission failed. Err Fix done to avoid Error Message while changing the admin password in webview mode.
PR	<b>194549</b> Build: 6.6.4.247.R01
Summary: Explanation:	"ip helper dhcp-snooping bypass option-82-check enable" is lost after a reload Added "ip helper dhcp-snooping bypass option-82-check enable" cli after dhcp snooping enable/disable in snapshot
PR	<b>193178</b> Build: 6.6.4.249.R01
Summary:	OS6450 switches loosing connectivity randomly.
Explanation:	Do not update the port based on ARP request packets
PR	<b>192812</b> Build: 6.6.4.251.R01
Summary:	Flood rate limit is not limiting the broadcast packets.
Explanation:	ARP Broadcast storm is not controlled.
PR	<b>194646</b> Build: 6.6.4.251.R01
Summary:	Multiple issues with DHCP Snooping and IP helper
Explanation:	If dhcp offer packet is received in client vlan by a relay agent, it will be
	dropped. In this specific customer scenario, since the gateway is made another switch instead of relay agent, offer packet is routed by that switch and
	sent to relay agent in client vlan. As a work around for this scenario, if
	allowRoutedReplyOnClientPort is set to 1, offer packet will not dropped if it is
	received on client vlan.
PR	<b>194702</b> Build: 6.6.4.253.R01
Summary:	QoS policy list "egress" delete/disable issue.
Explanation:	Disable/Delete particular list works fine.
PR	<b>195688</b> Build: 6.6.4.254.R01
Summary:	show configuration snapshot gives no output and error message returned
-	from mip_msg_forward.
Explanation:	Buffer freed during failure condition
PR	<b>195208</b> Build: 6.6.4.254.R01
Summary:	NI 3 stack got crashed
Explanation:	Added more debug logs to isolate the root cause of the NOL crash



PR Summary: Explanation:	196011Build:6.6.4.254.R01test-oam display results inconsistent in "show" commands.Fix done to show the consistent throughput value for the testoam statistics command.
PR Summary: Explanation:	194326Build:6.6.4.255.R01I2C_do_transaction:i2cread get fail! tmp_len[20] errors filled in SWLOGSCode changes have been made to check GBIC presence before readingSFP's EEPROM during boot up.
PR Summary: Explanation:	194561Build:6.6.4.255.R01CP user mac-addresses are not learnt however authentication is successful.Fix done to add the captive portal authenticated mac addresses in the mac address table.
PR Summary: Explanation:	195139Build:6.6.4.257.R01Fan 2 in an OS6450 is not monitored.Commenting the Trap, because not running fans are considered as notpresent as per the current design.
PR Summary: Explanation:	196127Build:6.6.4.257.R01OS6250 policy based port mirroring issuePolicy mirroring works fine across different slots.
PR Summary: Explanation:	197152Build:6.6.4.260.R01OS6250-P24 Link trap not appearing on consoleFix done to display the interface's link trap on the console by enabling the trap
PR Summary: Explanation:	197065Build:6.6.4.262.R01Arp not getting learn in directly connected 802.1x non-supplicant device.Wrong vlan classification on mobile ports due to stale entry in vlan_mac tableis fixed .
PR Summary: Explanation:	188806Build:6.6.4.262.R01No IP connectivity after removing a VLAN from protected VLAN list in an ERPringDeletion of protected vlan in flat mode doesn't change STP status of the erpports in other protected to blocking
PR Summary: Explanation:	196244Build:6.6.4.262.R01OS6450: showing incorrect input transceiver value.Changes have been made to display the Actual Input Power value when thereis no fiber link connected on SFP and also when link status changes from UPto down



PR Summary: Explanation:	<b>197797</b> Build:6.6.4.264.R01[TYPE1] Getting the error message "Out of TCAM processors on 1/0(0)"TCAM processors on 1/0(0)"Out of TCAM processors Error won't be thrown if TCAM is available
Problems	Fixed Between Builds 269 and 285
PR Summary: Explanation:	<b>197245</b> Build: 6.6.4.269.R01 [TYPE1] OS6450 error: Unknown uport 50 in the slot 1 with gport 3 Fix done to avoid invalid error message.
PR Summary: Explanation:	197528Build:6.6.4.269.R01Customer Need a Show command for TACACS server statusFix done to display the server status (up/down) of all configured tacacsservers in the setup.
PR Summary: Explanation:	198019Build:6.6.4.271.R01[TYPE1]OS6250 Switch stack of 4 Units-Crash Analysis-tNetTask (f8e2a98)@ 50 SUSPENDReduce severity level of halTestTrace to avoid memory corruption
PR Summary: Explanation:	194636Build:6.6.4.272.R01OS9000E-synchronization issue after issuing the "interfaces clear-violation- all" command in AOS 6.4.Modified the behavior of show configuration status to sync with cmm configuration status
PR Summary: Explanation:	<b>198851</b> Build:6.6.4.272.R01Unable to configure dhcp snooping source filter on mobile portAllowed to configure the ISF on mobile port when the port is not in forwardstate.
PR Summary: Explanation:	198943Build:6.6.4.272.R01[TYPE1] OS6450 switch send DHCP decline to the serverSwitch won't send DHCP decline if switch s IP address (My IP address) issame as Your IP address or Client IP address in the acknowledgementpacket.
PR Summary: Explanation:	198717Build:6.6.4.272.R01OS6450 Switch Stack Reboot Analysis-Due to taNiEsmDrv task-Continuous crash.Code changes done to avoid possible memory corruption in HAL module



PR Summary: Explanation:	after lanpower	0 0	6.6.4.274.R01 Ition in show running-directory is not changed s changed accordingly when the lanpower is
PR	200124	Build:	6.6.4.277.R01
Summary:	Problem with cor	mmand "ip ma	anaged-interface" after reload.
Explanation:	IP managed-inte	rface configur	ation remains the same after the reload
PR	200569	Build:	6.6.4.277.R01
Summary:	OS6250 Dhcp server cannot assign ip and need reload 3x6250 stack switch for DHCP to work.		
Explanation:	Memleak/IPC po	ol depletion is	s fixed. DHCP client gets IP from DHCP server
·	·	·	-
PR	201472	Build:	6.6.4.280.R01
Summary:	SNMP snmp obj	ect for the cap	otive-portal pass-through
Explanation:	Code changes d object	one to access	the captive-portal pass-through from the snmp

# **Under Verification:**

PR Summary: Explanation:	0		6.6.4.37.R01 itch in Omnivista 3.5.2 version. is ID on CMM and NI after takeover	
PR	177150	Build:	6.6.4.66.R01	
Summary:	Issue with DI	-ICP snooping.	dropping the DHCP ACK frame	

Explanation:	DHCP Request packet will be relayed to only the server-ip ,if it carries in his contents. This implementation is controlled by debug variable "dhcp_isc_enable". This is disabled by default, to enable this feature set this variable in AlcatelDebug.cfg			
PR	174214	Build:	6.6.4.105.R01	
Summary: Explanation:		lan for which	en client is connected to NI 2 of a stack ip interface's forwarding state is disabled will not ply = 1	
PR	181685	Build:	6.6.4.186.R01	
Summary:	Stack split with taStp task suspended			



PR Summary: Explanation:	<b>181003</b> Build:6.6.4.186.R01Delay on port activating with LLDP-MED configuration on OS6450.when IP phone is connected to switch1 on port 1/4 and port 1/24 of switch1 is connected to the switch2 1/10. when the IP phone gets up, the mac address of the IP phone is getting learned properly on the port 1/4 of the switch1 and uplink port 1/10 of switch2.then when we connect IP phone to to the port 1/4 of switch2. the mac address of the IP Phone is not getting on the Port till the mac on the uplink port gets aged out. Once the mac is getting aged out ,it is get learned on the connected port.ie the Mac movement is not happening 
PR	<b>182391</b> Build: 6.6.4.200.R01
Summary:	In OS6850 aaa accounting command server1, server2 local Local parameter is not working.
Explanation:	As Per cli guide code change have been done to accept aaa accounting command server as LOCAL
PR	<b>183457</b> Build: 6.6.4.200.R01
Summary: Explanation:	BPDU guard/ filter issue with Omniswitch "UserPort Shutdown BPDU" will shutdown the UserPort on receiving BPDU With DA MAC 01:00:0c:cc:cc:cd"
PR	<b>182667</b> Build: 6.6.4.200.R01
Summary:	Remote address 0.0.0.0 is reported in accounting command packets sent from switch to server
Explanation:	Sftp accounting packets will have the ip address of the client .
PR	<b>182918</b> Build: 6.6.4.200.R01
Summary:	Messages from TACACS+ server are not reported to end user in the console output
Explanation:	Changes have been done to intimate the end user with server responds message.
PR	<b>183031</b> Build: 6.6.4.201.R01
Summary: Explanation:	aaa accounting command local not printing any commands in swlogs aaa accounting command works fine after reload and accounting messages are logged in switch log.
PR	<b>182765</b> Build: 6.6.4.205.R01
Summary: Explanation:	EXIT command issue with Omni Switch. Changes have been done to intimate accounting command information for exit command to tacacs server even there is no configuration



PR Summary: Explanation:	<b>186423</b> Build:6.6.4.215.R01OS6450: swlog showing wrong port number.The fix contains correction of port number in swlog for SFP plug out on fixedSFP plus port and Stacking ports.
PR Summary: Explanation:	187275Build:6.6.4.219.R01I2C read error is overwhelming the switch, need to tone down the retriesImplemented a proper check to reduce the number of i2c read errormessages based on the retry mechanism.
PR	<b>187933</b> Build: 6.6.4.220.R01
Summary: Explanation:	Multiple simultaneous crashes (stacked and standalone) Drop the relay packet if size is more than 8192 bytes
PR	<b>185859</b> Build: 6.6.4.222.R01
Summary: Explanation:	Stack splits when enable qos rules to protect user port. Added some delay for port up/down when clear-violation all is executed. With this change stack split wont happen.
PR	<b>190534</b> Build: 6.6.4.226.R01
Summary:	Switch crashed with tCsCSMtask2, tCS_PRB and SsApp tasks suspended, when 'cd' command was issued.
Explanation:	check the number of directories entered by the user in CLI and throwing an error If path includes more than maximum number of directories allowed.
PR	<b>189171</b> Build: 6.6.4.227.R01
Summary: Explanation:	OS 6250 stack reboot issue Debug added in watchdog pmd - stack reboot issue
PR	<b>191527</b> Build:6.6.4.229.R01error in identification of the external power supply is seen as internal
Summary:	Model: OS6450-P48 Code:
Explanation:	It is cosmetic issue fixed such that correct values are updated while extracting any of the power supply from the unit
PR	<b>189848</b> Build: 6.6.4.233.R01
Summary: Explanation:	SFP showing incorrect DDM value. Fix done to show proper DDM value
PR	<b>190451</b> Build: 6.6.4.239.R01
Summary:	Dying-gasp syslog doesn't contain switch IP or hostname



Summary:OS6450: want to know if it is possible to get the "total power consumed" and the "total power available"Explanation:Enhanced the 'show lanpower' o/p to have total power consumption and total power remaining infoPR192927Build:6.6.4.245.R01Summary:Need to create a user for SNMP without any CLI access. Code changes are done to close the SSH session for the user having no read-write permissions.PR193688Build:6.6.4.246.R01Summary:193688Build:6.6.4.246.R01Summary:Odd SFP-GIG-T (triple speed) is not working with 100Mbps / 10Mbps.		
Summary:       the "total power available"         Explanation:       Enhanced the "show lanpower" o/p to have total power consumption and total power remaining info         PR       192927       Build:       6.6.4.245.R01         Summary:       Need to create a user for SNMP without any CLI access.         Explanation:       Code changes are done to close the SSH session for the user having no read-write permissions.         PR       193688       Build:       6.6.4.246.R01         Summary:       10Mbps.       Code change done to accept the ALU Branded triple speed copper SFP par number as triple speed SFP.         PR       191968       Build:       6.6.4.246.R01         Summary:       Dying gasp trap format not similar to other traps         Explanation:       Dying gasp trap (syslog server) format modified to be in sync with the other traps.         PR       193566       Build:       6.6.4.246.R01         Summary:       Switch crashed with the suspension of the task "tSLNAdrLrn"         Explanation:       severity level increased in a function to avoid crash         PR       194186       Build:       6.6.4.246.R01         Summary:       Switch crashed with the suspension of the task "tSLNAdrLrn"       Explanation:         Switch crashed with the suspension of the task "tSLNAdrLrn"       Explanation:         Fix done to upda	PR	<b>192221</b> Build: 6.6.4.245.R01
Explanation:       Enhanced the 'show lanpower' o/p to have total power consumption and total power remaining info         PR       192927       Build:       6.6.4.245.R01         Summary:       Need to create a user for SNMP without any CLI access.         Explanation:       Code changes are done to close the SSH session for the user having no read-write permissions.         PR       193688       Build:       6.6.4.246.R01         Summary:       LU branded SFP-GIG-T (triple speed) is not working with 100Mbps / 10Mbps.         Explanation:       Code change done to accept the ALU Branded triple speed copper SFP par number as triple speed SFP.         PR       191968       Build:       6.6.4.246.R01         Summary:       Dying gasp trap format not similar to other traps         Explanation:       Dying gasp trap (syslog server) format modified to be in sync with the other traps.         PR       193566       Build:       6.6.4.246.R01         Summary:       Switch crashed with the suspension of the task "tSLNAdrLrn" severity level increased in a function to avoid crash         PR       193566       Build:       6.6.4.246.R01         Summary:       Switch crashed with the suspension of the task "tSLNAdrLrn" severity level increased in a function to avoid crash         PR       194186       Build:       6.6.4.246.R01         Summary:       Ds6850E: 802.	Summary:	
PR       192927       Build:       6.6.4.245.R01         Summary:       Need to create a user for SNMP without any CLI access.         Explanation:       Code changes are done to close the SSH session for the user having no read-write permissions.         PR       193688       Build:       6.6.4.246.R01         Summary:       ALU branded SFP-GIG-T (triple speed) is not working with 100Mbps / 10Mbps.         Explanation:       Code change done to accept the ALU Branded triple speed copper SFP par number as triple speed SFP.         PR       191968       Build:       6.6.4.246.R01         Summary:       Dying gasp trap format not similar to other traps         Dying gasp trap format not similar to other traps       Dying gasp trap (syslog server) format modified to be in sync with the other traps.         PR       193566       Build:       6.6.4.246.R01         Summary:       Switch crashed with the suspension of the task "tSLNAdrLrn" severity level increased in a function to avoid crash         PR       194186       Build:       6.6.4.246.R01         Summary:       Switch crashed with the suspension of the task "tSLNAdrLrn" severity level increased in a function to avoid crash         PR       194186       Build:       6.6.4.246.R01         Summary:       OS6850E: 802.1x issue for IP-Phones using mobile-tag rule.         Explanation:       Fix done to	Explanation:	
Summary:Need to create a user for SNMP without any CLI access.Explanation:Code changes are done to close the SSH session for the user having no read-write permissions.PR193688Build:6.6.4.246.R01Summary:ALU branded SFP-GIG-T (triple speed) is not working with 100Mbps / 10Mbps.Explanation:Code change done to accept the ALU Branded triple speed copper SFP par number as triple speed SFP.PR191968Build:6.6.4.246.R01Summary:Dying gasp trap format not similar to other trapsExplanation:Dying gasp trap (syslog server) format modified to be in sync with the other traps.PR193566Build:6.6.4.246.R01Summary:Switch crashed with the suspension of the task "tSLNAdrLrn" severity level increased in a function to avoid crashPR194186Build:6.6.4.246.R01Summary:OS6850E: 802.1x issue for IP-Phones using mobile-tag rule. Fix done to update the vlan tag in the mac-address table when mobile tag is enabled.PR193612Build:6.6.4.247.R01Write memory flash synchronization and show configuration snapshot command output issue with OS9700Sflow Display Commands will not increase memory utilizationPR194278Build:6.6.4.248.R01Summary:DS6450: Rouge DHCP RELEASE packet forwarded through the TRUSTED port of the switch.Explanation:Fix done not to forward Rouge DHCP RELEASE packet on the TRUSTED port of the switch, when this packet is ingresses from un-trusted port, and		consumption and total power remaining info
Summary:Need to create a user for SNMP without any CLI access.Explanation:Code changes are done to close the SSH session for the user having no read-write permissions.PR193688Build:6.6.4.246.R01Summary:ALU branded SFP-GIG-T (triple speed) is not working with 100Mbps / 10Mbps.Explanation:Code change done to accept the ALU Branded triple speed copper SFP par number as triple speed SFP.PR191968Build:6.6.4.246.R01Summary:Dying gasp trap format not similar to other trapsExplanation:Dying gasp trap format not similar to other trapsExplanation:Dying gasp trap (syslog server) format modified to be in sync with the other traps.PR193566Build:6.6.4.246.R01Summary:Switch crashed with the suspension of the task "tSLNAdrLrn" severity level increased in a function to avoid crashPR194186Build:6.6.4.246.R01Summary:OS6850E: 802.1x issue for IP-Phones using mobile-tag rule. Fix done to update the vlan tag in the mac-address table when mobile tag is enabled.PR193612Build:6.6.4.247.R01Write memory flash synchronization and show configuration snapshot command output issue with OS9700Explanation:Sflow Display Commands will not increase memory utilizationPR194278Build:6.6.4.248.R01OS6450: Rouge DHCP RELEASE packet forwarded through the TRUSTED port of the switch, Explanation:Fix done not to forward Rouge DHCP RELEASE packet on the TRUSTED port of the switch, when this packet is ingresses from un-trusted port, and </td <td>DD</td> <td><b>102027</b> Puild: 6.6.4.245 P01</td>	DD	<b>102027</b> Puild: 6.6.4.245 P01
Explanation:Code changes are done to close the SSH session for the user having no read-write permissions.PR193688Build:6.6.4.246.R01Summary:ALU branded SFP-GIG-T (triple speed) is not working with 100Mbps / 10Mbps.Explanation:Code change done to accept the ALU Branded triple speed copper SFP par number as triple speed SFP.PR191968Build:6.6.4.246.R01Summary:Dying gasp trap format not similar to other traps Dying gasp trap format not similar to other trapsExplanation:Dying gasp trap (syslog server) format modified to be in sync with the other traps.PR193566Build:6.6.4.246.R01Summary:Switch crashed with the suspension of the task "tSLNAdrLrn" severity level increased in a function to avoid crashPR194186Build:6.6.4.246.R01Summary:OS6850E: 802.1x issue for IP-Phones using mobile-tag rule. Fix done to update the vlan tag in the mac-address table when mobile tag is enabled.PR193612Build:6.6.4.247.R01Write memory flash synchronization and show configuration snapshot command output issue with OS9700Explanation:Sflow Display Commands will not increase memory utilizationPR194278Build:6.6.4.248.R01Summary:OS6450: Rouge DHCP RELEASE packet forwarded through the TRUSTED port of the switch.Explanation:Fix done not to forward Rouge DHCP RELEASE packet on the TRUSTED port of the switch, when this packet is ingresses from un-trusted port, and		
Summary:ALU branded SFP-GIG-T (triple speed) is not working with 100Mbps / 10Mbps.Explanation:Code change done to accept the ALU Branded triple speed copper SFP par number as triple speed SFP.PR191968Build:6.6.4.246.R01Summary:Dying gasp trap format not similar to other traps Explanation:Dying gasp trap (syslog server) format modified to be in sync with the other traps.PR193566Build:6.6.4.246.R01Summary:Switch crashed with the suspension of the task "tSLNAdrLrn" severity level increased in a function to avoid crashPR194186Build:6.6.4.246.R01Summary:OS6850E: 802.1x issue for IP-Phones using mobile-tag rule.Explanation:Fix done to update the vlan tag in the mac-address table when mobile tag is enabled.PR193612Build:6.6.4.247.R01Write memory flash synchronization and show configuration snapshot command output issue with OS9700Sef450: Rouge DHCP RELEASE packet forwarded through the TRUSTED port of the switch.PR194278Build:6.6.4.248.R01Summary:DS6450: Rouge DHCP RELEASE packet forwarded through the TRUSTED port of the switch.	•	Code changes are done to close the SSH session for the user having no
Summary:       10Mbps.         Explanation:       Code change done to accept the ALU Branded triple speed copper SFP par number as triple speed SFP.         PR       191968       Build:       6.6.4.246.R01         Summary:       Dying gasp trap format not similar to other traps         Explanation:       Dying gasp trap (syslog server) format modified to be in sync with the other traps.         PR       193566       Build:       6.6.4.246.R01         Summary:       Switch crashed with the suspension of the task "tSLNAdrLrn" severity level increased in a function to avoid crash         PR       194186       Build:       6.6.4.246.R01         Summary:       Severity level increased in a function to avoid crash         PR       194186       Build:       6.6.4.246.R01         Summary:       OS6850E: 802.1x issue for IP-Phones using mobile-tag rule.         Explanation:       Fix done to update the vlan tag in the mac-address table when mobile tag is enabled.         PR       193612       Build:       6.6.4.247.R01         Summary:       Sflow Display Commands will not increase memory utilization         PR       194278       Build:       6.6.4.248.R01         Summary:       Sflow Display Commands will not increase memory utilization         PR       194278       Build:       6.6.4.248.R01	PR	<b>193688</b> Build: 6.6.4.246.R01
PR       191968       Build:       6.6.4.246.R01         Summary:       Dying gasp trap format not similar to other traps         Explanation:       Dying gasp trap (syslog server) format modified to be in sync with the other traps.         PR       193566       Build:       6.6.4.246.R01         Summary:       Switch crashed with the suspension of the task "tSLNAdrLrn"         Explanation:       severity level increased in a function to avoid crash         PR       194186       Build:       6.6.4.246.R01         Summary:       Severity level increased in a function to avoid crash         PR       194186       Build:       6.6.4.246.R01         Summary:       OS6850E: 802.1x issue for IP-Phones using mobile-tag rule.         Fix done to update the vlan tag in the mac-address table when mobile tag is enabled.         PR       193612       Build:       6.6.4.247.R01         Summary:       Sflow Display Commands will not increase memory utilization         PR       194278       Build:       6.6.4.248.R01         Summary:       Sflow Display Commands will not increase memory utilization         PR       194278       Build:       6.6.4.248.R01         Summary:       OS6450: Rouge DHCP RELEASE packet forwarded through the TRUSTED port of the switch.         Explanation:       Fix	Summary:	
Summary:Dying gasp trap format not similar to other trapsExplanation:Dying gasp trap (syslog server) format modified to be in sync with the other traps.PR193566Build:6.6.4.246.R01Summary:Switch crashed with the suspension of the task "tSLNAdrLrn" severity level increased in a function to avoid crashPR194186Build:6.6.4.246.R01Summary:Sofe50E: 802.1x issue for IP-Phones using mobile-tag rule. Fix done to update the vlan tag in the mac-address table when mobile tag is enabled.PR193612Build:6.6.4.247.R01Summary:Write memory flash synchronization and show configuration snapshot command output issue with OS9700Explanation:Sflow Display Commands will not increase memory utilizationPR194278Build:6.6.4.248.R01 OS6450: Rouge DHCP RELEASE packet forwarded through the TRUSTED port of the switch.Explanation:Fix done not to forward Rouge DHCP RELEASE packet on the TRUSTED port of the switch, when this packet is ingresses from un-trusted port, and	Explanation:	Code change done to accept the ALU Branded triple speed copper SFP part number as triple speed SFP.
Explanation:Dying gasp trap (syslog server) format modified to be in sync with the other traps.PR193566Build:6.6.4.246.R01Summary:Switch crashed with the suspension of the task "tSLNAdrLrn" severity level increased in a function to avoid crashPR194186Build:6.6.4.246.R01Summary:OS6850E: 802.1x issue for IP-Phones using mobile-tag rule. Fix done to update the vlan tag in the mac-address table when mobile tag is enabled.PR193612Build:6.6.4.247.R01Write memory flash synchronization and show configuration snapshot command output issue with OS9700Write memory tash synchronization and show configurationPR194278Build:6.6.4.248.R01OS6450: Rouge DHCP RELEASE packet forwarded through the TRUSTED port of the switch.OS6450: Rouge DHCP RELEASE packet on the TRUSTED port of the switch, when this packet is ingresses from un-trusted port, and	PR	<b>191968</b> Build: 6.6.4.246.R01
PR193566Build:6.6.4.246.R01Summary: Explanation:Switch crashed with the suspension of the task "tSLNAdrLrn" severity level increased in a function to avoid crashPR194186Build:6.6.4.246.R01Summary: Explanation:OS6850E: 802.1x issue for IP-Phones using mobile-tag rule. Fix done to update the vlan tag in the mac-address table when mobile tag is enabled.PR193612Build:6.6.4.247.R01Write memory flash synchronization and show configuration snapshot command output issue with OS9700Write memory utilizationPR194278Build:6.6.4.248.R01OS6450: Rouge DHCP RELEASE packet forwarded through the TRUSTED port of the switch.OS6450: Rouge DHCP RELEASE packet forwarded through the TRUSTED port of the switch, when this packet is ingresses from un-trusted port, and		
Summary: Explanation:Switch crashed with the suspension of the task "tSLNAdrLrn" severity level increased in a function to avoid crashPR194186Build:6.6.4.246.R01Summary:OS6850E: 802.1x issue for IP-Phones using mobile-tag rule. Fix done to update the vlan tag in the mac-address table when mobile tag is enabled.PR193612Build:6.6.4.247.R01Write memory flash synchronization and show configuration snapshot command output issue with OS9700Write memory utilizationPR194278Build:6.6.4.248.R01OS6450: Rouge DHCP RELEASE packet forwarded through the TRUSTED port of the switch.Summary:Explanation:Fix done not to forward Rouge DHCP RELEASE packet on the TRUSTED port of the switch, when this packet is ingresses from un-trusted port, and	Explanation:	
Explanation:severity level increased in a function to avoid crashPR194186Build:6.6.4.246.R01Summary:OS6850E: 802.1x issue for IP-Phones using mobile-tag rule.Explanation:Fix done to update the vlan tag in the mac-address table when mobile tag is enabled.PR193612Build:6.6.4.247.R01Summary:Write memory flash synchronization and show configuration snapshot command output issue with OS9700Explanation:Sflow Display Commands will not increase memory utilizationPR194278Build:6.6.4.248.R01OS6450: Rouge DHCP RELEASE packet forwarded through the TRUSTED port of the switch.Fix done not to forward Rouge DHCP RELEASE packet on the TRUSTED port of the switch, when this packet is ingresses from un-trusted port, and	PR	<b>193566</b> Build: 6.6.4.246.R01
PR194186Build:6.6.4.246.R01Summary:OS6850E: 802.1x issue for IP-Phones using mobile-tag rule.Explanation:Fix done to update the vlan tag in the mac-address table when mobile tag is enabled.PR193612Build:6.6.4.247.R01Summary:Write memory flash synchronization and show configuration snapshot command output issue with OS9700Explanation:Sflow Display Commands will not increase memory utilizationPR194278Build:6.6.4.248.R01OS6450: Rouge DHCP RELEASE packet forwarded through the TRUSTED port of the switch.OS6450: Rouge DHCP RELEASE packet on the TRUSTED port of the switch, when this packet is ingresses from un-trusted port, and	Summary:	
Summary:OS6850E: 802.1x issue for IP-Phones using mobile-tag rule.Explanation:Fix done to update the vlan tag in the mac-address table when mobile tag is enabled.PR <b>193612</b> Build:6.6.4.247.R01Summary:Write memory flash synchronization and show configuration snapshot command output issue with OS9700Explanation:Sflow Display Commands will not increase memory utilizationPR <b>194278</b> Build:6.6.4.248.R01OS6450: Rouge DHCP RELEASE packet forwarded through the TRUSTED port of the switch.Singresses from un-trusted port, and	Explanation:	severity level increased in a function to avoid crash
Explanation:Fix done to update the vlan tag in the mac-address table when mobile tag is enabled.PR193612Build:6.6.4.247.R01Summary:Write memory flash synchronization and show configuration snapshot command output issue with OS9700Write memory flash synchronization and show configuration snapshot command output issue with OS9700PR194278Build:6.6.4.248.R01OS6450: Rouge DHCP RELEASE packet forwarded through the TRUSTED port of the switch.OS6450: Rouge DHCP RELEASE packet on the TRUSTED port of the switch, when this packet is ingresses from un-trusted port, and	PR	<b>194186</b> Build: 6.6.4.246.R01
PR193612Build:6.6.4.247.R01Summary:Write memory flash synchronization and show configuration snapshot command output issue with OS9700Explanation:Sflow Display Commands will not increase memory utilizationPR194278Build:6.6.4.248.R01OS6450: Rouge DHCP RELEASE packet forwarded through the TRUSTED port of the switch.Explanation:Fix done not to forward Rouge DHCP RELEASE packet on the TRUSTED port of the switch, when this packet is ingresses from un-trusted port, and	Summary:	
Summary:Write memory flash synchronization and show configuration snapshot command output issue with OS9700Explanation:Sflow Display Commands will not increase memory utilizationPR194278Build:6.6.4.248.R01OS6450: Rouge DHCP RELEASE packet forwarded through the TRUSTED port of the switch.Explanation:Fix done not to forward Rouge DHCP RELEASE packet on the TRUSTED port of the switch, when this packet is ingresses from un-trusted port, and	Explanation:	
Summary:       command output issue with OS9700         Explanation:       Sflow Display Commands will not increase memory utilization         PR       194278       Build:       6.6.4.248.R01         Summary:       OS6450: Rouge DHCP RELEASE packet forwarded through the TRUSTED port of the switch.         Explanation:       Fix done not to forward Rouge DHCP RELEASE packet on the TRUSTED port of the switch, when this packet is ingresses from un-trusted port, and	PR	
Explanation:       Sflow Display Commands will not increase memory utilization         PR       194278       Build:       6.6.4.248.R01         Summary:       OS6450: Rouge DHCP RELEASE packet forwarded through the TRUSTED port of the switch.         Explanation:       Fix done not to forward Rouge DHCP RELEASE packet on the TRUSTED port of the switch, when this packet is ingresses from un-trusted port, and	Summarv:	
PR       194278       Build:       6.6.4.248.R01         Summary:       OS6450: Rouge DHCP RELEASE packet forwarded through the TRUSTED port of the switch.         Explanation:       Fix done not to forward Rouge DHCP RELEASE packet on the TRUSTED port of the switch, when this packet is ingresses from un-trusted port, and	,	
Summary: OS6450: Rouge DHCP RELEASE packet forwarded through the TRUSTED port of the switch. Explanation: Fix done not to forward Rouge DHCP RELEASE packet on the TRUSTED port of the switch, when this packet is ingresses from un-trusted port, and		Show Display Commanus will not increase memory utilization
Explanation: Fix done not to forward Rouge DHCP RELEASE packet on the TRUSTED port of the switch, when this packet is ingresses from un-trusted port, and	PR	
Explanation: Fix done not to forward Rouge DHCP RELEASE packet on the TRUSTED port of the switch, when this packet is ingresses from un-trusted port, and	Summarv:	
	•	Fix done not to forward Rouge DHCP RELEASE packet on the TRUSTED port of the switch, when this packet is ingresses from un-trusted port, and



PR Summary: Explanation:	194230Build:6.6.4.249.R01OS6450 not sending traps related to SFP.A new trap TRAPID_sfpNotificationTrap defined for SFP insertion and removal
PR Summary: Explanation:	199241Build:6.6.4.273.R01OS6250 is not forwarding the traffic 10.123.0.1 ip address used by the captive portal.Code changes done to update the Captive portal IP properly in the Hardware.
PR Summary: Explanation:	199797Build:6.6.4.273.R01OS6450 stack crash analysis requiredCode changes done to handle VIan Stacking NI - CMM communication failureduring IPC congestion.
PR Summary: Explanation:	198726Build:6.6.4.275.R01OS6450 stack was unreachable.Code changes done to log actions in exception handler module.
PR Summary: Explanation:	200234Build:6.6.4.280.R01LLDP traps are generated by the 6850E switchesCode changes have been done to avoid the traps which are generated by processing Special LLDP packets.
PR Summary: Explanation:	201262Build:6.6.4.280.R01Issue with the led status in the port 1/1 in the stack of OS6450.Code changes done to fix LED issues in user ports while stacking for 6450switches.
PR Summary: Explanation:	186887Build:6.6.4.217.R01Spanning tree issue with Omni Switch with MSTP protocol when we disable cist on ports.Fix done to display the correct status of the STP operational status, after disabling the cist on port.
PR Summary: Explanation:	191435Build:6.6.4.239.R01With copy working certified LLDP error messages seen and then synchronization was successful.Code changes done to not optimize checksum calculation if certify process is in process.
PR Summary: Explanation:	<b>183430</b> Build:6.6.4.209.R01UNP with policy list is not getting matched.Now ARP replies forwarded through the switch.



PR Summary: Explanation:	<b>195257</b> Build:6.6.4.255.R01DHCP offer packet is not forwarded by OS6450 udp relayPer vlan rtr mac destined changes
PR Summary: Explanation:	181549Build:6.6.4.191.R01SSH vulnerabilities in OS9800:SSL Version 2 (v2) Protocol Detection whichreportedly suffers from sDisabled the ssl-v2 support due to vulnerabilities
PR Summary: Explanation:	192437Build:6.6.4.259.R016450: POE does not work on above port #10 for third party Phone 79606450: POE does not work on above port #10 for third party Phone 7960 whenall port are connected with non poe devices.
PR Summary: Explanation:	193082Build:6.6.4.246.R01OS6450: DHCP snooping issue.Code changes done to check ip address along with mac and port while deleting the binding entry when release packet is received.
PR Summary: Explanation:	173649Build:6.6.4.13.R01Swlog logging messages on high CPU status for CMM / NI. Reference PR#162618Additional Changes added to the current swlog to display if CMM/NI side taskis affected while during an CPU spike
PR Summary: Explanation:	169401Build:6.6.4.37.R01Clients not getting the IP address when NAP is enabledAllowed bootp length in Udp-Relay is 1464
PR Summary: Explanation:	177069Build:6.6.4.70.R01ERP changed to protection status when NI hot-swappedOld PR#175082Whenever the message is received for ERP NI to ERP CMM.ERP CMM will check whether the message received from the NI which is in down state or up state .If we are receiving the message from the ERP NI which is already down. We are not processing the information further.
PR Summary: Explanation:	181004Build:6.6.4.186.R01Switch crash while enabling mobile tag.Fix for preventing crash while enabling mobile tag
PR Summary: Explanation:	195083Build:6.6.4.251.R01OpenSSL vulnerabilityCVE-2014-0224 and CVE-2014-0160OpenSSL vulnerabilityCVE-2014-0224 and CVE-2014-0160 has beenhandled.



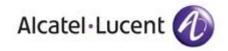
PR	<b>191795</b> Build: 6.6.4	4.231.R01
Summary:		ot but however throwing the message
Explanation:	"Static route already exists" Including the entry causing mip_ove routing.	rflow in show configuration snapshot ip-
PR	<b>188378</b> Build: 6.6.4	4.233.R01
Summary: Explanation:	OS6250 Collision is noticed in GUI r Corrected discrepancies in Rx collis	not in CLI. ion counter under GUI RMON statistics
PR		4.182.R01
Summary:	MIB walk for DhcpSnoopingPortIpSo ports.	purceFiltering does not shows all the
Explanation:		ile ports if snooping is enabled globally
PR	<b>182564</b> Build: 6.6.4	4.191.R01
Summary: Explanation:	OS6450 - IP connectivity issue after Changes done to resolve IP connec	
PR	<b>199440</b> Build: 6.6.4	4.275.R01
Summary: Explanation:	Vulnerability in SSLv3 (POODLE / C Disable SSLv3 to mitigate POODLE	,
PR	<b>167885</b> Build: 6.6.4	4.75.R01
Summary: Explanation:	MIB or OID to monitor port utilization Code changes done to add new MIE was implemented	n (InBits/s and OutBits/s) on switch 3 OID to monitor port utilization of outbit
PR	<b>182768</b> Build: 6.6.4	4.205.R01
Summary:	Not all commands are sent to TACA OmniSwitch.	CS+ server to be authorized from the
Explanation:		and history size. We have added these families.
PR	<b>201146</b> Build: 6.6.4	4.280.R01
Summary:	OS6450 unable to rrm the ktrace file	
Explanation:	filename length including pathname.	array of size that can hold maximum
PR		4.277.R01
Summary:	in OS6450 we notice request packet	
Explanation:	mac and with no interface for incom	acket if the destination mac is a VRRP ng vlan.



PR	<b>188601</b> Build: 6.6.4.233.R01			
Summary:	Unable to see snmp traps when enabling dying gasp on switch.			
Explanation:	adding dying gasp trap support for snmp version 1 (v1)			
PR	<b>184016</b> Build: 6.6.4.210.R01			
Summary:	Unable to retrieve entire Mac-address table per port through SNMP			
Explanation:	Fix done to retrieve all the static mac entries on LPS port through the snmp.			
PR	<b>184393</b> Build: 6.6.4.271.R01			
Summary:	After power cycle the snmp snmp access is allow for few minutes without aaa authentication default I			
Explanation:	Fix done to disallow the access to the snmp server immediately after power cycle, when there is no aaa authentication snmp configuration.			
PR	<b>195079</b> Build: 6.6.4.247.R01			
Summary:	issues with qos configuration.			
Explanation:	Setting the autophone default priority as Trusted.			
PR	<b>200346</b> Build: 6.6.4.280.R01			
Summary:	High CPU seen while snmpwalk towards a OS6450-P48 whose uplink is			
Explanation:	connected to SFP/SFP+ port. Code changes to handle properly for the SPF ports to avoid looping during snmpwalk.			
PR	<b>170018</b> Build: 6.6.4.80.R01			
Summary:	OS9702 dhcp offer dropped when dhcp snooping is enabled			
Explanation:	Don t drop Dhcp-Offer when received on client port but not on client vlan. This behavior is controlled by debug flag "allowRoutedReplyOnClientPort". When it is set to 1: Then we allow switch to receive Bootp-Reply packet in the client port under the condition that the Vlan is different.			
PR	<b>197501</b> Build: 6.6.4.262.R01			
Summary:	OS6450 showing many lbdProcessMsg:459 messages in swlogs			
Explanation:	Setting appropriate debug level for LDB switch log message			
PR	<b>176235</b> Build: 6.6.4.188.R01			
Summary:	OS6250 LED problem: Some LEDs are not flashing though the link is up			
Explanation:	When the unit s stacking LED is on, recover the switch to normal state where the port LEDs would be ON after 30 seconds. Also the issue with stack push			



PR Summary: Explanation:	182718Build:6.6.4.205.R01Max command lengths are 250 for accounting and 259 for authorizationThe argument max length as per Tacacs+ packet format can support max of255, thus if the argument length is more than 255, it is truncated to 255, sothat accounting is succeeded.
PR	<b>188855</b> Build: 6.6.4.228.R01
Summary: Explanation:	lacp agg actor port priority command accepting value beyond 0-255 The check for the bounds of lacp agg actor port priority has been changed to 0 to 255.
PR	<b>186600</b> Build: 6.6.4.220.R01
Summary:	psNotOperational Power supply is inoperable, Object: power Supply 2, Index: 65
Explanation:	Changes done to send trap only when power supply is present and non- operational.
PR	<b>185970</b> Build: 6.6.4.215.R01
Summary:	DHCP snooping trusted port and binding table
Explanation:	Implemented the cli "show ip helper dhcp-snooping ip-source-filter binding". This command is used to display the binding entries for the clients connected in ip-source-filtering enabled ports.
PR	<b>189941</b> Build: 6.6.4.245.R01
Summary:	"qos user-port shutdown bpdu" - shutdown is not triggered by PVST+ BPDUs until 1x1 PVST+ compatibility
Explanation:	The corresponding hardware entry is made active regardless of PVST+ mode is enabled or not.
PR	<b>180605</b> Build: 6.6.4.184.R01
PR Summary: Explanation:	180605Build:6.6.4.184.R01Ping delay to and from OS6250 or OS6450 experiences very high variationPing delay to 6450
Summary:	Ping delay to and from OS6250 or OS6450 experiences very high variation         Ping delay to 6450 <b>183666</b> Build: 6.6.4.215.R01
Summary: Explanation:	Ping delay to and from OS6250 or OS6450 experiences very high variation         Ping delay to 6450 <b>183666</b> Build:       6.6.4.215.R01         DHCP discover from extended module port like 1/51 is not forwarded to
Summary: Explanation: PR	Ping delay to and from OS6250 or OS6450 experiences very high variation         Ping delay to 6450 <b>183666</b> Build: 6.6.4.215.R01
Summary: Explanation: PR Summary:	Ping delay to and from OS6250 or OS6450 experiences very high variation         Ping delay to 6450 <b>183666</b> Build:       6.6.4.215.R01         DHCP discover from extended module port like 1/51 is not forwarded to linkagg port
Summary: Explanation: PR Summary: Explanation:	Ping delay to and from OS6250 or OS6450 experiences very high variation         Ping delay to 6450 <b>183666</b> Build:       6.6.4.215.R01         DHCP discover from extended module port like 1/51 is not forwarded to linkagg port         After initialization uplink ports will not lose their vlan membership.



PR Summary: Explanation:	Security issue due to	o console privi	6.4.271.R01 ilege escalation. rl + <key> combinations in console by</key>	
PR	<b>199979</b> Bui	ild: 6.0	6.4.274.R01	
Summary:	UNIT1 in the stack o due to high memory		ost console access along with network lo	DSS
Explanation:	0 ,	0	allocated by the taUdldNi task properly	
PR	175606 Bui	ild: 6.0	6.4.18.R01	
Summary:	6250-P24 stack units	s reboot (exce	ept Primary unit) and PMD file generated	1
Explanation:	Prevent the condition power supplies happ		interrupts when insertion and extraction ne time.	of
PR	<b>177338</b> Bui	ild: 6.0	6.4.37.R01	
Summary:	OS6250 RIP interfac	ce stopping se	ending of route updates under particular	
	CONDITIONS			

# **Known Issues:**

Summary:OS6450 is not forwarding the OSPF hello packet to other port with ethernet-service.Explanation:Enable/disable the ip multicast routing status in hardware on vlan basis. default it should be disabled for all vlans.	Ву





# **New Software Features:**

# 1. CPE Test head

# Introduction:

CPE test head feature shall now support bi-directional traffic functionality. This bidirectional functionality is achieved via unblocking the loopback mode in the CPE test head feature. In this mode Generator and Analyzer DUT will be same and remote DUT will configure as a Loopback DUT. The remote device shall reflect the traffic back to the originating device. The originating devILice shall count and drop the reflected traffic. This shall help measuring the network performance of customer traffic across network at a single end point. This feature shall support up to eight concurrent streams configured under test groups.

The CPE Test Head feature include one way test with the ability to report the results from the remote device on the unit initiating the test. This would also automate the way in which the test is triggered on the remote device. This feature shall add option to trigger the start at the remote end from the sender side via a proprietary protocol. Also the generator device for the test shall have a mechanism to gather Rx-Ingress test counters from the remote device and store it in a local database at the end of the test.

The CPE Test Head shall measure RTT and jitter during the test head operation. The L2 SAA test shall run between two supporting Omni switches. The L2 SAA tests shall run alongside the data traffic tests. The test results shall be available at the initiating device. This feature shall be available to both unidirectional and bidirectional tests.

# **Platforms Supported:**

Omni Switch 6450 Omni Switch 6250

# Commands usage:

# test-oam <string> role {generator | analyzer | loopback}

Syntax Definitions

String	The name of an existing CPE test.
Role	The DUT shall have one role configured for a test-oam group as Generator, analyzer or loopback.
Generator	Configures the switch as the test generator.
Analyzer	Configures the switch as the test analyzer
Loopback	Configures the switch as the loopback.



# test-oam <string> { [vlan <vid>] [port <slot/port>] [packet-size <size of packet in bytes>] start/stop} [fetch-remote-stats]

While the fetch-remote-stats option is used, the test at the remote end shall be triggered from the generator side, stats shall be collected at the end of the test and finally test shall be stopped after receiving the test results.

# Syntax Definitions

- String The string is an identifier of the traffic test. Up to 32 tests can be configured. The string Can be of length 1to 32 characters long. The port to be used in the testing. Depending on the role this port shall have different <slot/port> Interpretation. Generator -> port generating the frame. Loopback -> this port shall be the Port where Loopback of the traffic shall take place. Analyzer -> Port configuration is not Required. <Size of packets in bytes> the size of packets in bytes, it can be of size from 64 byte to 9212 Bytes. It shall also include the size of CRC. Default value is 64. Start Enables the test.
- Fetch-remote-stats When this option provided, remote start/stat feature is enabled. User shall be Able to start the test at the remote end from the generator side and also shall be Able to collect the RxIngress counter results from remote at the end of the test.

# test-oam <string> L2-SAA [priority <vlan-priority>] [count <num-pkts>] [interval <inter-pkt-delay>] [size <size>] [drop-eligible {true|false}]

While the cli is configured, the Testoam shall run SAA tests in parallel with the test streams.

Syntax Definition	ons
String	The string is an identifier of the traffic test. Up to 32 tests can be configured. The string can be of length 1to 32 characters long
vlan-priority	This is to specify both the internal priority of the Mac ping and the 802.1p value on the vlan tag header. Default is 0
count	The number of packets to send in one ping iteration. Default value is 5.
inter-pkt-delay	Delay between packets sent during a ping iteration in milliseconds. Default value is 1000ms.
size	The size of the payload to be used for the MAC- ping iteration. Default value is 36 bytes
drop-eligible	This is to specify both the internal drop precedence of the MAC ping and the CFI bit on the vlan tag header. Default is false.



#### **Usage Guidelines**

L2-SAA test shall derive the source mac, destination mac and the vlan id from the testoam configuration for individual test streams. The user shall be able configure a different SAA profile for each individual stream. Default L2 SAA configs shall be applied when no optional parameters are provided.

#### test-oam statistics flash-logging <enable/disable>

Syntax Definitions

enable	This will enable the logging of test-oam statistics to the file.
disable	This will disable the logging of test-oam statistics to the file.

#### Limitations:

When Test stream rate is configured as line rate, the remote statistics (the traffic statistics which gets reflected back from remote DUT configured as LOOPBACK) will differ from the traffic statistics generated from the DUT configured as GENERATOR.

# 2. Buffer Management on OS6250 and OS6450

#### Introduction:

This feature Enhancement provides the facility to increase the buffer size or change the profile for reducing the drops in the traffic. The OS6250/6450 comes with pre-canned buffer settings for all ports. This means that each queue on each port is statically set with a guaranteed number of buffers and descriptors.

In order to accommodate intermittent bursts, the switch supports a shared pool of buffers and descriptors that allows a queue to use a shared resource when its guarantee resource is exceeded. Neither the queue guaranteed resources or the shared resources are configurable. This implementation gives a limited buffering capability to support burst of traffic without discarding traffic. For some customers who are using specific applications, this is a major limitation.

Taking this into consideration, this enhancement attempts to overcome the limitation by increasing the buffering capacity, i.e. the ability to modify the number of buffers in the shared pool. The enhancement also adds the ability to change the default buffer profile assigned to the ports.

#### **Platforms Supported:**

Omni Switch 6450 Omni Switch 6250

Commands usage:

#### qos register shared-buffers <integer>

Syntax Definitions	
Integer	The Integer specifies the number of shared buffers
Range	{0 - 4095}
Default	1500 [applied since switch boot up]



# qos port <slot/port> register profile <integer>

 Syntax Definitions

 Integer
 The Integer specifies the profile to be applied

 Range
 {0 - 7}

 Default
 0 for Network Port

 1 for CPU Port
 2 for Stack / Cascading Port

 3 for Uplink Port
 4 for CCFC Port

#### show qos register

6250	show gos	nogiaton
	UFFERS:	
PORT	PROFI	LE
+		
1/1	0	
1/2	0	
1/3	0	
1/4	0	
1/5	4	
1/6	0	
1/7	0	
1/8	0	
1/9	0	
1/10	0	
1/11	0	
1/12	0	
1/13	0	
1/14	0	
1/15	0	
1/16	0	
1/17	0	
1/18	0	
1/19	0	
1/20	0	
1/21	0	
1/22	0	
1/23	0	
1/24	0	
1/25	3	
1/26	3	

# Limitations:

#### Hardware Limitations

The buffer settings are limited and do not expose the entire ASIC configuration

The number of Tail Drop profile is not exposed. The content of the internal profiles is not displayed nor can the internal profiles be modified

The Tail Drop settings (enable/disable, random tail drop) are not exposed and stay to their default value The Global System Limits (buffer, descriptor) are not exposed and stay to their default value

The Resource Sharing settings (resource sharing for DP1, resource sharing for individual queue) are not exposed and stay to their default value

The Per Port Limits (buffer limit, descriptor limit) are not exposed and stay to their default value



# Software Limitations

If the Port Profile assignment fails in hardware, an error is displayed on the console and also reported in QOS logs. There may be a mismatch in port profile assignment displayed in the "show qos register" command output and the value applied in hardware.

# 3. 1K ARP Support in OS6450 & OS6250

# Introduction:

This Feature is implemented to increase the ARP entries limit to 1K(1024).During the boot up based upon the role of the devices Metro / Non Metro the ARP limit is decided. If it is a non-Metro device the number of ARPs is limited to 1024 entries.

1K ARP support based on the model type and installed license during boot-up

- For OS6250-M model, no changes and ARP is limited to 256
- For OS6250/6450 without a metro license, support 1K ARP
- For OS6250/6450 with metro license, no changes and ARP is limited to 256

Earlier, the number of ARP for Metro as well as Non-Metro was limited to 256.

# **Platforms Supported:**

Omni Switch 6450, 6250 (Non-Metro)

# Limitations:

512 ARPs would be supported in Hardware, while remaining 512 ARPs would be added only in software and not in Hardware. Traffic for ARPs resolved in software would only be routed in software, so these traffics would cause CPU spike and packet loss.

# 4. TACACS Command Based Authorization

# Introduction:

Prior to this enhancement command authorization in TACACS is done based on partition-management family that the command belongs to. According to the new feature, after authentication, once command based authorization is enabled then every cli command that the user executes on the switch is sent to the TACACS+ server. So TACACS+ server will do the authorization for the whole command and send the RESPONSE message to the TACACS+ client. If command based authorization is disabled then PM family for the command is sent for the authorization.

# Platforms Supported:

Omni Switch 6250, 6450



#### Commands usage:

aaa tacacs command-authorization {enable/disable} By default command authorization is disabled

#### **Configuration snapshot:**

1. aaa tacacs command-authorization disable

```
72.25.50.21 show configuration snapshot aaa
 AAA :
aa radius-server "radius" host 172.25.50.220 key e47ac0f11e9fa869 retransmit 3
timeout 2 auth-port 1812 acct-port 1813
haa tacacs+-server "SysServTACACS" host 172.65.200.20 key "563abd1ae5376e70" por
49 timeout 2
aaa authentication console "local"
aaa authentication telnet "SysServTACACS"
aaa authentication ftp "local"
aaa authentication http "local"
aa authentication ssh "SysServTACACS"
aa authentication 802.1x "radius"
aa authentication mac "radius"
 PARTM :
 AVLAN :
 802.1x :
```

2. aaa tacacs command-authorization enable

```
172.25.50.21 aaa tacacs command-authorization enable
172.25.50.21 show configuration snapshot aaa
AAA :
aaa tacacs command-authorization enable
aaa radius-server "radius" host 172.25.50.220 key e47ac0f11e9fa869 retransmit 3
timeout 2 auth-port 1812 acct-port 1813
aaa tacacs+-server "SysServTACACS" host 172.65.200.20 key "563abdlae5376e70" por
t 49 timeout 2
aaa authentication console "local"
aaa authentication telnet "SysServTACACS"
aaa authentication ftp "local"
aaa authentication http "local"
aaa authentication ssh "SysServTACACS"
aaa authentication 802.1x "radius"
aaa authentication mac "radius"
 PARTM :
 AVLAN :
 802.1x :
72.25.50.21
```

Limitations: Snmp and http are not supported in Command based authorization



# 5. Disable/ Enable the console session

#### Introduction

This feature Enhancement provides the facility to enable/disable the console cli session so that access to the switch configuration shell through the console port can be in a controlled manner as required. By default this facility (console access) will be enabled. This can also be stored in configuration file so that console access control can be applied even after reboot.

# **Recovery Procedure**

If both the console cli session is disabled in the configuration file on both working and certified directory and if the telnet/ssh/web view session is not available to the switch, to get access to the switch console cli session user have to stop the switch in miniboot by setting the boot flags to 0x1000 and once the switch stops in miniboot user shall delete the configuration file and reboot the switch to get console access to the switch. Earlier, there was no provision to control the access for console cli session.

# **Platforms Supported**

Omni Switch 6250, 6450

#### session console {enable disable}

#### Usage Guidelines:

By default, the cli console shell is enabled. The command shall be accepted only via Telnet/SSH session, and not through console sessions to the switch. When it is disabled, even the switch log output to the console shall be disabled. Command shall be stored to the configuration file using write memory. Command shall be used only on standalone unit, even if used in stack only primary unit console CLI session shall stay disabled.

# Limitations:

None

# 6. The possibility to carry standard VLAN and 802.1q via NNI

# Introduction:

This feature Enhancement provides the 'Standard VLAN support on NNI ports' will allow any standard (nonservice) VLAN to be associated to NNI ports. This allowed association can be of type untagged or 8021q tagged. However, there is an exception for VLAN 1, which shall not be associated as untagged member to a NNI port. This will allow the customers to configure 802.1q services, QinQ service and untagged services using the same uplink NNI port. This will also allow the customer to use an untagged management VLAN to manage the switch via NNI ports.

With the implementation of this feature, the following will be the changes on the behavior of the switch:

The standard VLAN configuration (both untagged and 802.1q tagged association) will now be allowed on an NNI interface binded with a service VLAN.

The binding of service VLAN to NNI interface will now be allowed when the interface (physical or linkagg) is already tagged with standard VLAN.



802.1q VLAN tagging to an NNI interface will not be allowed if the interface is set with TPID other than 0x8100.

Any modification with respect to TPID will not be allowed if the NNI interface is 802.1q tagged.

There would also be significant changes with respect to the default VLAN of the NNI interface (both physical and LAG):

If an interface is already an untagged member of a standard VLAN other than VLAN 1, then on making it an NNI interface, there should not be any change with respect to the default VLAN of the interface. (Currently, the default VLAN changes to 4095).

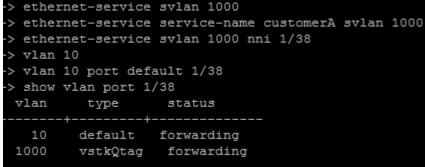
If the default VLAN is removed from the NNI interface, then the default VLAN should be changed to 4095 It implies, from the above two points, that it shall not be possible to configure VLAN 1 as default VLAN of an NNI interface.

# **Platforms Supported:**

Omni Switch 6450 Omni Switch 6250

# Commands usage:

Show the standard VLAN of an NNI interface:



#### Show 802.1q on NNI port:

-> ethernet-service svlan 1000
-> ethernet-service svlan 1000 nni 1/38
-> vlan 10
-> vlan 10 802.1g 1/38
-> show 802.1q 1/38
Acceptable Frame Type : Any Frame Type
Force Tag Internal : NA
Tagged VLANS Internal Description
10 TAG PORT 1/38 VLAN 10 1000 SVLAN



#### Show the default VLAN of an NNI interface:

	-> dshell Working: [Kernel]->vstkShowPort						
****** [	/LAN Stackir	ng Port	********	**			
Port	Type	TPID	BPDU*	Accepted frames*	Lookup miss*	Dflt svlan	Cust-BPDU on NNI\$
+	user-cus	8100	flooded	+ all	drop	++ 4095	disable
1/38	network	8100	flooded	all	drop	4095	disable

# Limitations:

None

# 7. Increased number of Telnet/ Syslog & NTP

#### Introduction:

This enhancement has increased the number increased of telnet sessions from 4 to 6, no of syslog servers increased from 3 to 12 and no of NTP servers increased from 3 to 12

# **Platforms Supported:**

Omni Switch 6450, 6250 (Non-Metro)

#### Commands usage:

No new CLI introduced for this.

#### Limitations:

None

# 8. LLDP Power via MDI Enhancement

# Introduction:

This feature enhancement facilitates to support the link layer classification in order to interoperate with newer class 4 PD's(Powered Device), because these devices require a response to the LLDPDU power via MDI TLV before they will draw additional power from PSE(Power). Earlier the maximum power is set to the maximum allowed power for the detected Power Class of the Power Device connected on the port. The Power Class detection is done via hardware by the POE controller. POE Devices in general can draw any amount of power up to the maximum power that is set for the port. In any condition, the maximum power that the PD can request from the PSE cannot exceed the maximum allowed power for the Power Class in which the PD(Powered Device) is detected, But these newer class 4PD's(Powered devices) requires to draw additional power than the maximum power set for the port Hence this feature is introduced.

# **Platforms Supported:**

Omni Switch 6250, 6450



# Commands usage:

lldp {slot/port | slot | chassis} tlv dot3 power-via-mdi {enable | disable}

Syntax Definitions: slot/port Slot number for the module and physical port number on that module slot The slot number for a specific module. enable Enables 802.3 TLV LLDPDU transmission. disable Disables 802.3 TLV LLDPDU transmission.

# **Usage Guidelines:**

• The LLDPDU must be enabled and set to transmit before using this command.

• If this command is applied to a slot or chassis, then the existing configuration related to this command is lost.

Limitations: None

# 9. SSH Access to Read-Only Users

#### Introduction:

This feature Enhancement provides the facility to Establish a SSH Session for a Read-Only Users through Switch as Local Server, Radius Server, LDAP, TACACS. This SSH Read-Only Session allows to view the SSH Specific show commands .

Earlier it is not possible to SSH to a switch and access for a user unless he has read-write permissions. This is the current default behavior. But telnet to switch does not validate the permissions of the user and therefore switch becomes accessible.

# **Platforms Supported:**

Omni Switch 6450, 6250

# Commands usage:

user {username} read-only ssh password {maximum 8 }

# Syntax Definitions:

Read-only :Specify the User Privilege Ssh: The type of Service and Family the Belong to Defaults Parameter Default Read only for families None

**Usage Guidelines** Read-Only user configuration must specify the SSH family Creating a user with Family as "none " will not permit access to SSH

**Show users:** Displays information about the all the user configuration Alcatel-Lucent ESD – IP Networking – Service Release – 6.6.3.509.R01 - 9/11/2013



# Examples:

User name = goog, Password expiration = None, Password allow to be modified date = None, Account lockout = None, Password bad attempts = 0, Read Only for domains = , Read only for families = ssh , Read/Write for domains = None, Snmp allowed = YES, Snmp authentication = NONE, Snmp encryption = NONE

# Limitations: None

# 10. Stack split protection Helper

# Introduction:

This enhancement provides facility to detect a stack split via the device acting as helper, called as SSP Helper (Stack Split protection Helper). For the device to act as helper we need to explicitly enable the helper mode, and it should be connected to the stack via linkagg.

The basic functionality of the helper would be to transmit the received health PDU to other ports in the linkagg associated with SSP. When enabled all the linkagg ports associated with the SSP would be programmed for receiving the SSP PDUs. When the SSP PDU is received the Helper NI would send SSP PDU to all other ports in Linkagg. When Helper receives SSP PDU with protection mode, it would immediately send an acknowledge of Protection mode receive and forward the protection mode PDU to all SSP ports.

# Platforms Supported:

Omni Switch 6450

# Commands usage:

stack split-protection helper {enable/disable}

Description: Helper Status Enable/Disable

stack split-protection helper linkagg <linkagg-id>

Description: Linkagg-id on which to apply the SSP protocol on linkagg member ports for helper device.

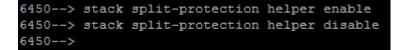
show stack split-protection helper status

Description: This command shows SSP Helper status of the Link Aggregation ID assigned.

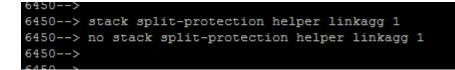


#### **Configuration Snapshot:**

1. Show stack split-protection helper enable/disable:



2. Show stack split-protection helper linkagg <linkagg-id>:



3. show stack split-protection helper status:

6450> show stack split-protection helper status				
Stack Split-Protection Helper Status : Enabled				
Link Aggregation Id	Stack Split-Protection Status			
+				
1	Disabled			
31	Enabled			

Limitations:

None

# 11. Enable/Disable the MAC–Tunneling

#### Introduction:

Prior to this enhancement the mac tunneling feature can be enabled/disabled by setting the variable in AlcatelDebug.cfg. The functionality remains same but introduced the cli to enable and disable the mac tunneling feature. If the mac tunneling is enabled the destination mac in the frame is replaced with tunnel mac. If status is disabled there will not be any change in destination mac of the Frame.

# **Platforms Supported:**

Omni Switch 6450 Omni Switch 6250

**Commands Usage:** ethernet-service mac-tunneling {enable/disable} Usage guidelines

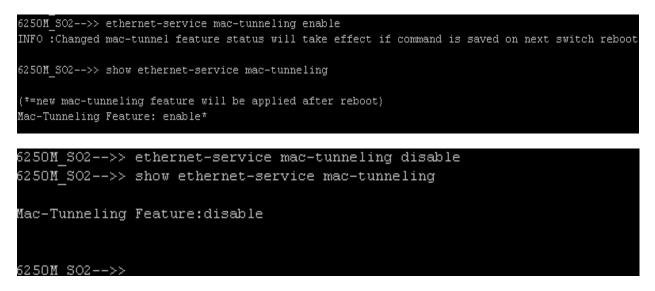
- By default, mac-tunneling is enabled.
- > The command will take effect only after write memory and reload of the switch.



While changing the status the below info message will be displayed. (INFO :Changed mac-tunnel feature status will take effect if command is saved on next switch reboot)

# show ethernet-service mac-tunneling

Display the status of mac-tunneling feature.



#### Limitations:

The command will take effect only after write memory and reload.

#### 12. DHCP snooping binding table for IP source filtering enabled ports

#### Introduction:

Prior to this, command will display the ports or vlans on which the ip source filtering is enabled. Added additional option "binding" to display the binding table for ip source filtering enabled ports. The binding table output is same as the output of show ip helper dhcp-snooping binding but it will show binding table for ip source –filtering enable ports.

#### **Platforms Supported:**

Omni Switch 6450 Omni Switch 6450

#### Command Usage:

#### show ip helper dhcp-snooping ip-source-filter {vlan| port |binding}

#### Syntax Definitions:

vlan Displays the VLANs on which the IP source filtering is enabled port Displays the ports on which the IP source filtering is enabled binding Displays the binding table for the ports on which the IP source filtering is enabled



#### **Usage Guidelines:**

- The show output displays only those ports or VLANs on which IP source filtering is enabled or binding table for ip source filtering enabled ports.
- This command also displays the status of the link aggregate ports when source filtering is enabled at VLAN or port level.

# **Snapshot:**

6450_S08>> show ip	helper	dhcp-snooping	ip-source-f	ilter	binding
MAC	Slot	IP	Lease	VLAN	Binding
Address	Port	Address	Time	ID	Type
+	+-		++		-+
00:00:13:02:78:77	1/30	110.11.1.135	15	161	. Dynamic
Total number of bind	ing ent	ries :1			

#### Limitations:

None

# 13. Per-Port Rate Limiting:

# Introduction:

This feature enhancement facilitates to configure policy rule that specifies rate limiting as action for a group of ports or individual ports as per our requirement. For this enhancement new attribute "split & non-split" has been added for a policy port group to specify whether the group needs to be treated as a list of individual port or not respectively. This feature provides the following two modes to be applied as a part of the policy source port group:

1. Non-split: When used with this mode, the rule for rate limiting is applied for the group of ports. This is the default behavior for the source port group.

2. Split: When used with this mode, the rule for rate limiting is actually applied for each of the individual ports. However, the action is not restricted to rate limit the incoming traffic, action could be anything other than the keyword "share". Moreover, other actions can also be applied in addition to rate limiting, such as changing the dscp value, etc. Any incoming traffic in access of the applied bandwidth to an individual port will be dropped.

Before this enhancement, on configuring a policy rule that specifies a rate limiter as action and a source port group as condition, the rate limiter is actually applied for the group of ports, not each individual port.

#### **Platforms Supported**

Omni Switch OS6250M(Metro), OS6450

#### Commands usage

policy port group <name> [mode {non-split | split}] <slot/port> <slot/port1-port2>



#### Syntax Definitions

In this mode, the rule for rate limiting is actually applied for each of the individual ports. split

non-split In this mode, the rule for rate limiting is applied for the group of ports. This is the default behavior for the source port group.

#### **Usage Guidelines**

When the port group is configured in the split mode, the rule needs to be split into multiple sub-rules. Depending on the policy condition for the rule, each sub-rule may consist of multiple entries The rate limiter is to be shared between the entries for the same sub-rule.

```
DUT1:172.25.50.70-> policy port group pg1 mode split 1/1 2/3
DUT1:172.25.50.70-> policy port group pg1 mode non-split 2/1 2/2
```

show active policy rule r1 extended:

DUT1:172.25.50.70->	show active policy rule extended	
Policy	Port	Matches
rl	1/1	6336985
	2/3	2808383

show active policy rule r1 meter-statistics extended:

```
DUT1:172.25.50.70-> show active policy rule meter-statistics extended
Policy:r1, Port:1/1
Green
                       2198284
Yellow
                             1
                       8379624
Red
Matches : 10577909
Policy:r1, Port:2/3
                       2124936
Green
Yellow
                        48294
Red
                       3428873
Matches :
             5602103
```

show policy port group:

DUT1:172.25.50.70-> show policy	port gr	oup	
Group Name	From	Entries	Mode
Slot01	blt	1/1-10	non-split
Slot02	blt	2/1-10	non-split
pgl	cli	1/1 2/3	split



# Limitations:

The scope of this feature is limited to source port group can be attached to only default policy list. Any rule with the source port group in the split mode attached to policy list will throw an error.

# 14. Tri Speed (10/100/1000) SFP Support on OS6450 U24

#### Introduction:

This feature Enhancement provides the 'Tri speed SFP support on OS6450 U24'. The Copper Small Form Pluggable(SFP)s Finisar FCLF 8521-3 and Finisar FCLF 8521 P2BTL are compatible with Gigabit Ethernet(1000 Mbps), Fast Ethernet (100 Mbps) and Ethernet(10 Mbps).

# **Platforms Supported:**

Omni Switch 6450

# Commands usage:

show interface: show configuration snapshot interface

# **Syntax Definitions**

Configuration snapshot interface verify the configuration of the interface

# Limitations:

None

# 15. Config File Management

#### Introduction:

The configuration file management feature is to modify the configuration file label corresponding to the directory it resides, without affecting any functionality. Earlier when configuration file is retrieved from working and certified directories of Omni switch, they all have the same label as in old directory in the beginning of file regardless if you retrieve the file in working or certified directory. So after retrieving, it's difficult to find from where the configuration file belongs.

The operations of existing configuration file management system:

While performing certify and/or synchronization or restoration process in Omni switch the configuration file of source directory will be copied to the destination directory based on the below conditions.

- a) If the configuration file doesn't exist in the destination directory.
- b) The file exists but differs in size and/or time stamp.

If any of the above condition is true, the configuration file will be copied to the destination directory and the timestamp of source directory configuration file will be re-applied on the copied configuration file in destination directory.

After the source configuration file contents copied to destination configuration file, the label in destination configuration file will be modified and the time stamps of source configuration file will be re applied.



#### **Platforms Supported:**

Omni Switch 6450 Omni Switch 6250

#### Commands usage:

While executing the commands in the below table configuration file header should be updated showing the directory it is located and re-apply the source directory configuration file timestamp.

Command	Process Involved
copy working certified	certify process
copy flash-synchro	certify and flash synchronization
copy working certified flash-synchro	certify and flash synchronization
write memory flash-synchro	Save configuration, certify and flash synchronization
copy certified working	Restoring process
show running-directory	Synchronization status

Table 1 - Commands involved in verifying the implementation

#### **Expected Outcome:**

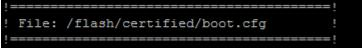
After issuing certify/synchronization commands mentioned in table 1, the process should complete without any errors and the label inside the boot.cfg file of certified directory should contain certified directory in the label.

Sample output:



After issuing commands for restoring the files (mentioned in table 1), the process should complete without any errors and the label inside the boot.cfg file of working directory should be remain unchanged.

#### Sample output:



There should not be any functional impact on existing synchronization status determining logic.



Sample output:							
6250P_S03>> show running-directory							
CONFIGURATION STATUS							
Running CMM :	PRIMARY,						
CMM Mode :	DUAL CMMs,						
Current CMM Slot :	1,						
Running configuration :							
Certify/Restore Status :	CERTIFIED						
SYNCHRONIZATION STATUS							
Flash Between CMMs :	SYNCHRONIZED,						
Running Configuration :	SYNCHRONIZED,						
Stacks Reload on Takeover:	PRIMARY ONLY						

# Limitations: None

#### 16. Ethernet-OAM Remote Fault Propagation

#### Introduction:

Remote Fault propagation (RFP) propagates connectivity fault events into the interface that is attached to a MEP. Once the fault is detected for a MEP, the MEP's interface is shutdown. Unlike other violation mechanisms that keep the link up when an interface is shutdown, this fault propagation mechanism will effectively shutdown the link so that the remote end of the interface also detects a link down. The feature is configurable on per MEP basis and is supported only for UP MEPs. Remote Fault Propagation detects only Loss of connectivity and Remote MAC defect.

#### **Platforms Supported:**

Omni Switch 6450 Omni Switch 6250

#### Commands usage:

ethoam endpoint <mep-id> domain <md-name> association <ma-name> rfp {enable|disable} Above CLI shall enable or disable RFP on MEP

#### Syntax Definitions

<mepid> A small integer, unique over a given Maintenance Association, identifying a specific Maintenance association End Point. MEP-ID is an integer in the range 1-8191.
<md-name> Domain name.
<ma-name> Association name.

#### **Usage Guidelines**

The domain and association must be created before RFP can be enabled. The end point must be configured in the MEP list, before it can actually be created.



The MEP must be an UP MEP. If down MEP is specified, CLI returns with an error.

The admin state of the MEP must be enabled in order to report faults.

RFP cannot be enabled on virtual UP MEP since it is not associated with a physical interface.

If RFP is enabled on an UP MEP created on a linkagg, then detection of RFP violation will shutdown the individual member ports. No new ports should be added to or removed from the linkagg at this time. This will not be blocked from configuration, but is left to the user.

It is recommended that if RFP is enabled on a port, then any other violation feature (Link Mon or LFP) should not be configured.

It is recommended that if RFP is enabled on a port, then automatic recovery is disabled for that port.

If Link Mon is configured on a RFP enabled port, then the WTR timer must be less than the CCM interval.

# Example:

# ethoam endpoint 3 domain md1 association ma1 rfp enable

show ethoam domain <md-name> association <ma-name> endpoint <mep-id>

Syntax Definitions

<mepid> A small integer, unique over a given Maintenance Association, identifying a specific Maintenance association End Point. MEP-ID is an integer in the range 1-8191. <md-name> Domain name. <ma-name> Association name.

#### Example:

6250P S03>> show ethoam domain mdl association mal endpoint 3
Admin State : enable,
Direction : up,
Slot/Port: 0/2,
Primary Vlan: 1002,
MacAddress: 00:E0:B1:D4:92:D0,
Fault Notification : FNG_RESET,
CCM Enabled : enabled,
RFP Enabled : enabled,
CCM Linktrace Priority : 7,
CCM Not Received : false,
CCM Error defect : false,
CCM Xcon defect : false,
MEP RDI defect : false,
MEP Last CCM Fault : not specified,
MEP Xcon Last CCM Fault : not specified,
MEP Error Mac Status : false,
MEP Lbm NextSeqNumber : 0,
MEP Ltm NextSeqNumber : 5980,
Fault Alarm Time : 250,
Fault Reset Time : 1000,
Lowest PrDefect Allowed : DEF_MAC_REM_ERR_XCON,
Highest PrDefect Present : DEF_NONE

Limitations: None



# 17. SSH Key size increase from 512 to 1024

#### Introduction

Currently the SSH key size 512. The SSH key size for certificate generation will be increased from 512 to 1024 for additional security. The switch uses default certificate for establishing its identity when acting as web server (receiving http/https requests). This certificate is generated once and stored in the flash as wvcert.pem.

Since the certificate is stored persistently in flash, to allow the new key size to take effect the certificate needs to be regenerated. This means the certificate file needs to be deleted and switch rebooted in order to use this feature post upgrade to this release. The new certificate will be generated with increased key-size

#### Platforms Supported: OS6450/ OS6250

#### Limitations

This key size increase is only applicable to AOS auto generated certificate. Customers using their own certificates need to ensure that they are generated with proper key size.

# **18. Multicast Dynamic Control (MDC)**

# Platforms: OS6250, OS6450

In AOS, IPv4 and IPv6 multicast protocols are by default always copied to CPU. The high CPU usually impacts the normal operations of the Omni Switch protocols such as LACP, ERP.

In Order to resolve this high CPU issue, this feature is introduced to control the processing of the IPv4 multicast protocols.

The processing of all IPv6 multicast protocols is globally controlled by the presence of an IPv6 Interface.

- No IPv6 interface configured
  - All protocols in the ff02:0::/32 range are transparently forwarded and not copied to CPU.
- At least one IPv6 interface configured

All protocol packets in the ff02:0::/32 range are copied to CPU on all vlans irrespective on which vlan IPV6 interface is enabled.

MLD packets are copied to CPU based on the global ipms status. When IPMS is globally enabled, MLD packets are copied to CPU. When IPMS is globally disabled, MLD packets are not copied to CPU.

#### Command Usage:

1. To enable/disable multicast dynamic-control drop-all status ip multicast dynamic-control drop-all status [{enable|disable}]



*Guidelines:* By default this status is disabled. If it is enabled, all ipv4 multicast packets including ipv4 multicast well-known protocol packets will be dropped. IPv4/IPv6 multicast protocol packets are given below in Note section.

To enable/disable ipms globally (in IPv4) ip multicast status {enable|disable} To enable/disable ipms globally (in IPv6) ipv6 multicast status {enable|disable}

Note:

- If this command is entered without any enable/disable option, disable action will be applied.
- Below are the well-known IPv4/IPv6 multicast protocol packets, VRRP: 224.0.0.18/32 + IP protocol 112 RIPv2: 224.0.0.9 + UDP port 520

# Examples

ip multicast dynamic-control drop-all status enable ip multicast dynamic-control drop-all status disable ip multicast status enable ip multicast status disable ipv6 multicast status enable ipv6 multicast status disable

->show ip multicast				
Status	= enabled,			
Querying	= enabled,			
Proxying	= disabled,			
Spoofing	= disabled,			
Zapping	= disabled,			
Querier Forwarding	= disabled,			
Flood Unknown	= disabled,			
Dynamic control status	= disabled,			
Dynamic control drop-all status	= disabled,			
Buffer Packet	= disabled,			
Version	= 2,			
Robustness	= 7,			
Query Interval (seconds)	= 125,			
Query Response Interval (tenths of seconds) = 100,				
Last Member Query Interval (tenths of seconds) = 10,				
Unsolicited Report Interval (sec	onds) = 1,			
Router Timeout (seconds)	= 90,			
Source Timeout (seconds)	= 30,			
Max-group	= 0,			
Max-group action	= none			
Helper-address	= 0.0.0.0			



->show configuration snapshot ipms ! IPMS : ip multicast dynamic-control drop-all status enable

# Limitations

- The proposed solution does not address the DOS attack concern
- Injecting a high rate of well-known protocol on a port will still cause a high CPU.
- Dynamic-Control "drop-all" feature should not be enabled if a routing protocol or VRRP is configured on the Omni-Switch as protocol packet will be dropped.

# 19. C-Vlan insertion with Loopback0 interface

# Platforms: OS6250, OS6450

The basic idea of this feature is to convert the untagged frames into double tagged frames in the provider network so as to make ICMP between the endpoints to work. The frames should be always untagged on the customer network. This will be ensured using double push and double pop operations. The double push will happen on the UNI port in order to push the configured CVLAN as well as the SVLAN in the egressing packet. The double pop must be applied on the NNI port in order to remove both the tags when the packet is egressed from the UNI

# Usage

To enable/disable ethernet-service untagged-cvlan-insert enable| disable ethernet-service untagged-cvlan-insert [*enable/disable*]

To enable/ disable svlan

ethernet-service svlan *svid1*[-*svid2*] nni {*slot/port1*[-*port2*] / linkagg *agg\_num*} no ethernet-service svlan *svid1*[-*svid2*] nni {*slot/port1*[-*port2*] / linkagg *agg\_num*}

To configure an CVLAN ip interface ip interface *name* [address *ip\_address*] [mask *subnet\_mask*] [cvlan *num*] [vlan *num*]

To configure a loopback0 interface ip interface *Loopback0* [address *ip\_address*]

# Examples

ethernet-service untagged-cvlan-insert enable ethernet-service svlan 10 ethernet-service svlan 10 nni linkagg 1 ip interface test address 10.10.10.2/31 vlan 10 cvlan 20 ip interface "Loopback0" address 10.10.10.5



-> show ethernet-service untagged-cvlan-insert Cvlan insertion for untagged packets : Enabled

-> show ip interface cvlan Total 1 CVI AN interfaces

Name	IP Addres			Forward Device CVLAN
test		255.255.255.254	•	

# Limitations

- Enabling "Cvlan insertion for untagged packets" feature on the switch would imply that the existing legacy behavior of UNI and NNI ports will no longer hold good
- Control traffic other than IP traffic destined to the switch out of scope of this feature
- The "show ip interface" will not display the mapped interfaces.
- The feature is meant for all IP traffic which is supported by the switch. Any other traffic which in-turn goes through the same interface will also be double tagged.
- As CVLAN-SVLAN is a one to one mapping, only one interface which uses the same SVLAN can hold the CVLAN. When we try to create another interface using the same SVLAN, and try to give a CVLAN value, it is expected to throw an error.
- CVLAN tag is supported only for normal interfaces and not for dhcp-client ip addresses

